

Year-End Tips

Part 1: Sage 100 Year-End Closing

For webinar connection issues, call Sherry Simerman at 260.399.8651







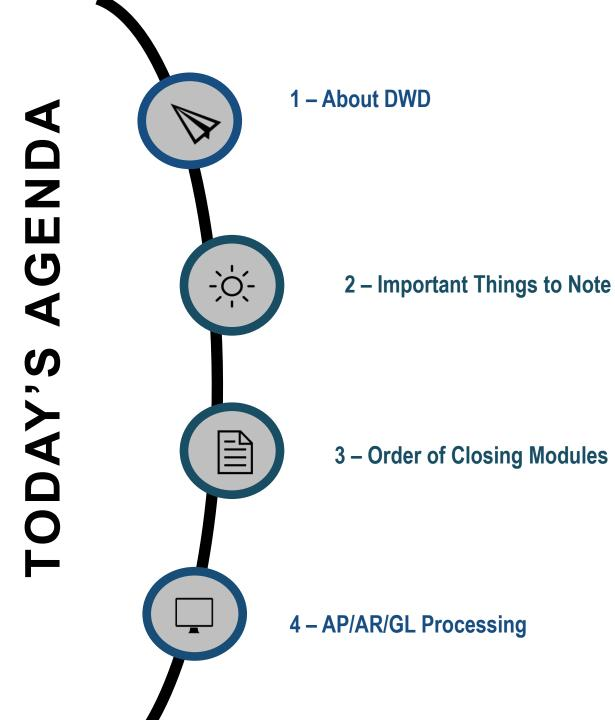
Year-End Tips

If you would like CPE Credit, contact Shannon Barnhardt at <u>sbarnhardt@dwdtechgroup.com</u>

Please note in the Subject line "CPE Credit"







About DWD Technology Group



- A division of Dulin, Ward & DeWald, CPAs
- Office Locations: Fort Wayne Marion Indianapolis
- 10 Software Consultants
- 11 Network Engineers

Software Services

- Training, Support & Implementation
- Software Upgrades
- Sage 100 Customizations
- Crystal and FRx Custom Report Writing
- Data Conversion
- Systems Integration



Additional Services

- Business Intelligence
 - Power BI, Sage Alerts & Workflows
- Manufacturing Efficiencies
 - Work Order Scanning
 - Work Order Efficiency
 - Warehouse Automation
- Integration
 - Website
 - Sage CRM





Important Things to Note

Tax Filing Year 2013 was the last year Sage maintained and supported Form 1099 in Accounts Payable and forms W-2 and 941 in Payroll

- As of 2014, users preparing own payroll tax forms had to utilize State and Federal eFiling and Reporting (powered by Aatrix)
- Additional fees for eFiling services will apply





Sage 100 Software Version Support

Sage 100 (Standard, Advanced, Premium)	2018	2017	2016	2015
Release Date	Oct 2017	Oct 2016	Nov 2015	Apr 2015
Phone Support (Retirement Date)	9/30/2021	9/30/2020	9/30/2019	9/30/2018
Year end IRD updates (AP and Payroll as needed to support State and Federal eFiling)*	12/31/2020 (Use eFiling and Reporting)*	12/31/2019 (Use eFiling and Reporting)*	12/31/2018 (Use eFiling and Reporting)*	12/31/2017 (Use eFiling and Reporting)*
Tax Table Updates (TTU)	N/A	12/31/2019 (2019Q4)	12/31/2018 (2019Q1)	12/31/2017 (2018Q1)
Product Updates	March 2019	March 2018	June 2017	June 2016
Hot Fixes**	6/30/2020	6/30/2019	6/30/2018	6/30/2017
Online Support Knowledgebase	Yes	Yes	Yes	Yes





TLAs – (Three Letter Acronyms)

- IRD Interim Release Download
 - Contains year-end program changes for Payroll and Accounts Payable. Also contains program changes for eFiling and Reporting
- TTU Tax Table Update
 - Contains changes to applicable Federal and State withholding tax tables, wage limits, State Disability percentages and/or State unemployment limits

Availability of 2017 IRD and 2018-Q1 TTU sometime in December





Do I Need to Install IRD?

For SUPPORTED versions of Sage 100, need to have certain product update and/or 2017 IRD installed

- · 2015 (5.20.5)
- · 2016 (5.30.3)
- · 2017 (5.40.2)
- · 2018

Check with your reseller (DWD), especially if you have any Extended Solutions or custom program modifications installed.







Proper Order of Closing Modules

MAKE A BACKUP FIRST

- BM Bill of Materials
- WO Work Order Processing
- BC Bar Code
- PO Purchase Order Processing
- SO Sales Order Processing
- IM Inventory Management





Proper Order of Closing Modules (Cont.)

- MP Material Requirements Planning
- TC Timecard
- PR Payroll
- AR Accounts Receivable
- AP Accounts Payable
- JC Job Cost
- GL General Ledger



Accounts Payable

Make sure all data entry is updated/posted

• Especially related modules (e.g. PO/JC/WO, etc.)

Print reports as of fiscal year end (recommended – print any others as needed)

- AP Aging Report
- AP Trial Balance Report
 - Use this to reconcile to General Ledger account balance as this report is based on the date transactions posted
- Check History Report





Accounts Payable (Cont.)

The following reports contain information which gets purged or consolidated following Year End Processing:

- Vendor Purchase Analysis
- Monthly Purchase Report
- Accounts Payable Analysis
- Check History Report (Based on the A/P Option "Number of months to retain Check History")





Effects of AP Year-End Processing

Number of days to retain paid invoices

 Purges invoices from AP Open Invoice file and AP Invoice Transaction History file with payment date prior to number of days specified (999 days max)

Number of months to retain check history

• Purges checks from AP Check History file with date prior to specified number of months (99 months max)





Printing 1099s

AP > Reports > Form 1099 eFiling and Reporting

- Powered by Aatrix
- Requires active maintenance/support plan
- Federal copy must be on **RED** pre-printed forms
- Recipient copy printed on blank forms (4-part)
- Supports printing the 1096 Summary and Transmittal of U.S.
 Information Returns







Accounts Receivable

Make sure all data entry is updated/posted

• Especially related modules (e.g. SO/JC, etc.)

Apply Finance Charges (if applicable)

Print Customer Statements (if applicable)

Print reports as of fiscal year end (the following are recommended reports, any others as needed)

- Aged Invoice Report
- A/R Trial Balance Report
 - Use this report to reconcile to General Ledger account balance as this report is based on the date transactions posted





Accounts Receivable (Cont.)

The following reports contain information which gets purged or consolidated following Year End Processing:

- Customer Sales Analysis
- Sales Analysis by Salesperson
- Monthly Sales Report
- Monthly Cash Receipt Report
- Accounts Receivable Analysis
- Salesperson Commission





Effects of AR Year-End Processing

Number of days to retain paid invoices

- Purges invoices from AR Open Invoice file and AR Transaction/Payment History file with payment date prior to number of days specified (999 days max)
- Purges Monthly Cash Receipts file

Purges temporary customers with \$0.00 balance

• Unless "Retain Temporary Customers Paid Invoices" selected





Inventory Management

- If doing Physical Count, freeze inventory (and print physical count worksheet)
- Enter and update counts
- Make sure all other data entry is updated/posted
- Run Negative Tier Report (appropriate for FIFO/LIFO valuations)
- Update Negative Tier Adjustment Register
 - Existing Positive Tiers merged with Negative Tiers



Inventory Mgt./Purchase Order

- Print Inventory Valuation Report on last day of fiscal year (print to deferred or via Paperless Office)
 - Use to reconcile detail to General Ledger inventory balance
- Print Purchases Clearing Report on last day of fiscal year
 - Use to reconcile detail to General Ledger Purchases Clearing account balance



General Ledger

- Make sure all other modules integrating with General Ledger have had their activity posted and are closed
- Print and update recurring journals, if applicable
- Make sure all adjustments have been made for fiscal year about to be closed
 - You cannot post into closed periods



General Ledger (Cont.)

- Enter Budget Revisions and update Budget Revision Register, if applicable
- Make sure Trial Balance is in balance
- Update Allocation Journal, if applicable
- Print Reports (the following are recommended, print others as needed)
 - Trial Balance
 - Financial Reports
 - General Ledger Detail Report





Effects of GL Year-End Processing

- Net income (loss) closed into Retained Earnings account
- Based on Number of Years to Retain Transaction History and Number of Years to Retain Summary History, beginning balances recalculated for respective data files
- If Auto Budget option specified, appropriate budgets calculated



Does Anyone Have Questions?









Year-End Tips

If you would like CPE Credit, contact Shannon Barnhardt at <u>sbarnhardt@dwdtechgroup.com</u>

Please note in the Subject line "CPE Credit"





Time for a Short Break









Year-End Tips

Part 2: Payroll Specific Year-End Closing

For webinar connection issues, call Sherry Simerman at 260.399.8651







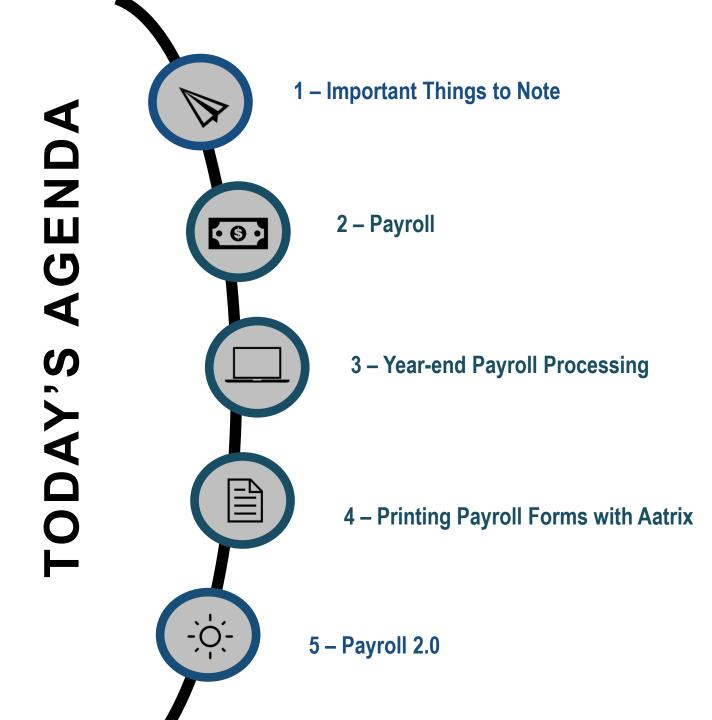
Year-End Tips

If you would like CPE Credit, contact Shannon Barnhardt at <u>sbarnhardt@dwdtechgroup.com</u>

Please note in the Subject line "CPE Credit"







About DWD Technology Group



- A division of Dulin, Ward & DeWald, CPAs
- Office Locations: Fort Wayne Marion Indianapolis
- 10 Software Consultants
- 11 Network Engineers

Software Services

- Training, Support & Implementation
- Software Upgrades
- Sage 100 Customizations
- Crystal and FRx Custom Report Writing
- Data Conversion
- Systems Integration





Additional Services

- Business Intelligence
 - Power BI, Sage Alerts & Workflows
- Manufacturing Efficiencies
 - Work Order Scanning
 - Work Order Efficiency
 - Warehouse Automation
- Integration
 - Website
 - Sage CRM





Important Things to Note

Tax Filing Year 2013 was the last year Sage maintained and supported Form 1099 in Accounts Payable and forms W-2 and 941 in Payroll

- As of 2014, users preparing own payroll tax forms had to utilize State and Federal eFiling and Reporting (powered by Aatrix)
- Additional fees for eFiling services will apply





Sage 100 Software Version Support

Sage 100 (Standard, Advanced, Premium)	2018	2017	2016	2015
Release Date	Oct 2017	Oct 2016	Nov 2015	Apr 2015
Phone Support (Retirement Date)	9/30/2021	9/30/2020	9/30/2019	9/30/2018
Year end IRD updates (AP and Payroll as needed to support State and Federal eFiling)*	12/31/2020 (Use eFiling and Reporting)*	12/31/2019 (Use eFiling and Reporting)*	12/31/2018 (Use eFiling and Reporting)*	12/31/2017 (Use eFiling and Reporting)*
Tax Table Updates (TTU)	N/A	12/31/2019 (2019Q4)	12/31/2018 (2019Q1)	12/31/2017 (2018Q1)
Product Updates	March 2019	March 2018	June 2017	June 2016
Hot Fixes**	6/30/2020	6/30/2019	6/30/2018	6/30/2017
Online Support Knowledgebase	Yes	Yes	Yes	Yes





Payroll

MAKE BACKUP PRIOR to closing quarter

- Payroll closings based on quarters (Jan Mar, Apr Jun, Jul Sep, Oct – Dec)
- Prior years' history may be maintained if Perpetual History option selected
- Must close quarter prior to updating payroll checks dated in next quarter
- Aatrix reporting (Federal and State eFiling and Reporting) can refer to prior periods





Effects of Year-End Processing

- Check History file purged (if Perpetual History elected to be retained, this file must be purged manually)
- Employee benefits reset
- YTD (and QTD) earnings and deductions reset
- YTD Taxes reset
- Terminated Employees Purged





Printing Tax Forms via Aatrix

- Must be on Version 2015 or higher
- Must have Federal and State eFiling and Reporting installed on computer from which forms will be printed
- Must have current Sage 100 maintenance plan





Printing Tax Forms via Aatrix (Cont.)

- Federal Forms
 - Form 940 (Employer's Annual Federal Unemployment Tax Return)
 - Form 941 (Employer's Quarterly Federal Tax Return)
 - W-2s
- Can be printed WITHOUT use of pre-printed forms
- Can be eFiled (for additional fees via Aatrix)





Printing Tax Forms via Aatrix (Cont.)

- State Tax Forms exact forms vary by state
 - Unemployment (e.g. Indiana UC-1/5A)
 - Withholding (e.g. Indiana WH-1/WH-3)
- Can be printed WITHOUT use of pre-printed forms
- Can be eFiled (for additional fees via Aatrix)
- INDIANA LAW 25 or more employee returns MUST be eFiled with the state









- Scheduled to be available in December
- Reports automatically updated with on-screen selections
- Program fixes delivered through automatic updates

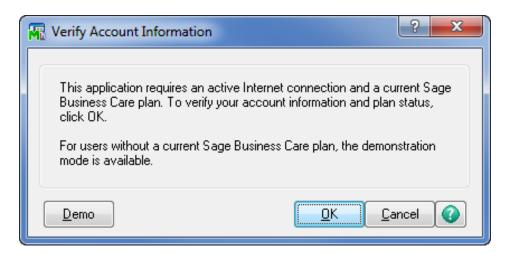




Aatrix Updates (Cont.)



This is confirming active maintenance plan to allow for use of Aatrix



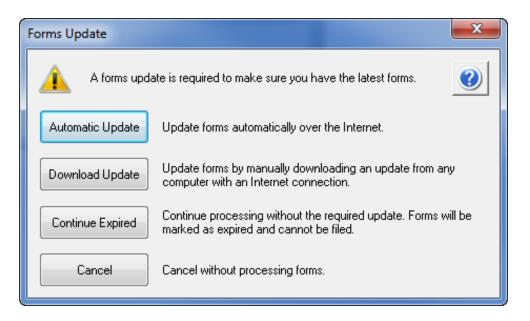




Aatrix Updates (Cont.)



Once your account is validated, you may be required to install updates







Aatrix Update Errors



- If you encounter errors trying to update
 - Add <u>https://www.sagemas.aatrix.com</u> to trusted websites in Internet Options on the Security tab
 - On the **Privacy** tab, click on **Sites** and **allow**
 - » Aatrix.com
 - » Aatrixforms.exe
 - » Updater.exe
 - » Updater2.exe
 - Verify firewall settings
 - The Aatrix Forms Updater uses standard HTTP port 80 to access the site <u>http://updates.aatrix.com</u>





Aatrix Update Errors (Cont.)



Manually load the update

- <u>http://aatrix.com/sagemas</u>
- Click on Sage 100 link
- Save file on <u>workstation</u> desktop
- Double-click to run
- Yes to "The setup will perform an upgrade.... Do you want to continue?"
- Relaunch Federal or State eFiling and Reporting; click Automatic
 Update if prompted for an update





Sage Customer Portal

- <u>https://customers.sagenorthamerica.com/</u>
 - Or direct link from Home Page of your Sage 100 desktop
- Contact Sage if you don't remember or don't have credentials
- Access to Knowledgebase, Product Information, Software Downloads

Log in to Sage	
Username:	
Password:	
Log on >	
Sign up for a portal account Reset My Password	
Trouble logging on? Chat with us	





Sneak Peek at Payroll 2.0

orized

- New with Sage 100 2018
 - Updated Data Entry Screens
 - Departmental Security
 - Payroll Batches
 - Crystal-based reports
 - Customizable Tax Profiles



Does Anyone Have Questions?









Year-End Tips

If you would like CPE Credit, contact Shannon Barnhardt at <u>sbarnhardt@dwdtechgroup.com</u>

Please note in the Subject line "CPE Credit"



